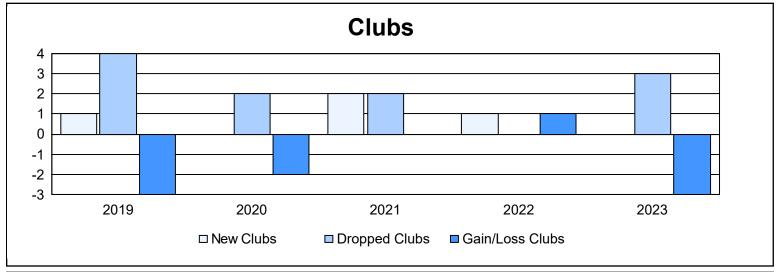
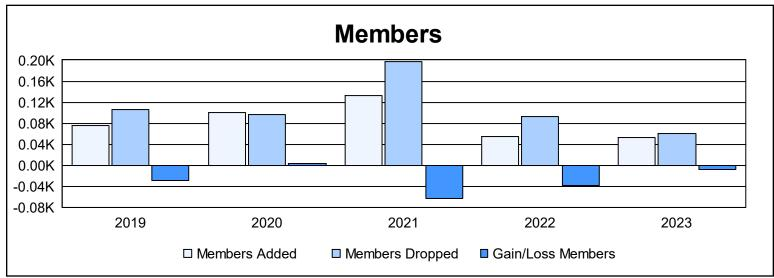
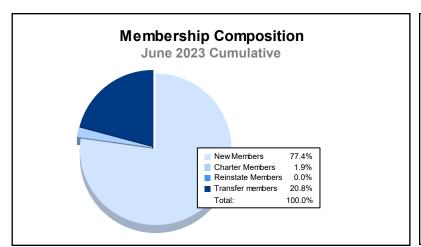
District 118 T

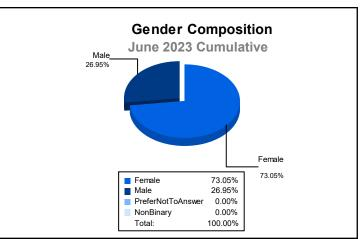
As of June 2023 Cumulative

Year	New Clubs	Dropped Clubs	Gain/ Loss Clubs	New Members	Charter Members	Reinstate Members	Transfer Members	Total Member Added	Total Members Dropped	Gain/ Loss Members
2018-2019	1	4	-3	33	33	3	7	76	105	-29
2019-2020	0	2	-2	87	4	9	1	101	97	4
2020-2021	2	2	0	72	55	0	6	133	197	-64
2021-2022	1	0	1	31	20	2	2	55	93	-38
2022-2023	0	3	-3	41	1	0	11	53	61	-8
Average	1	2	-1	53	23	3	5	84	111	-27









MBR0065 Page 2 of 2 5/10/2024 0:27:10PM